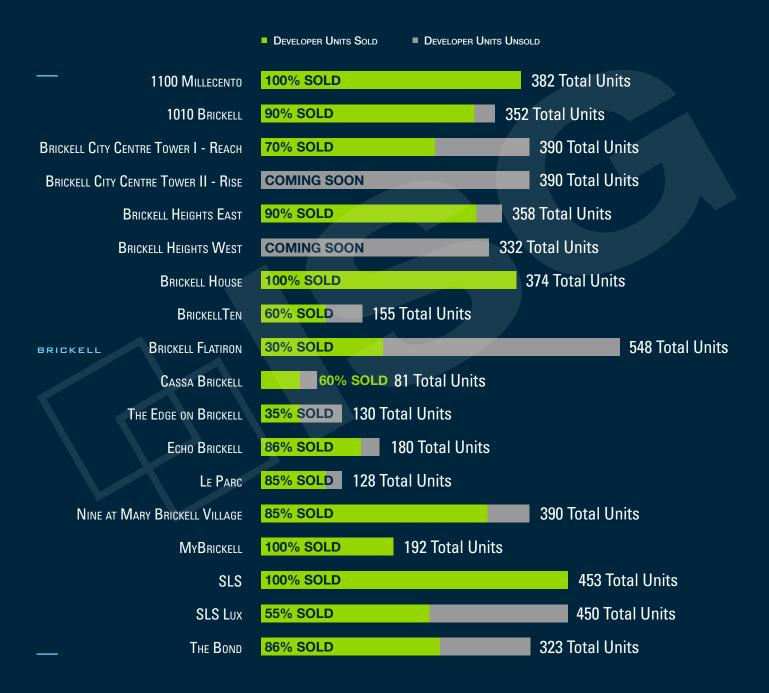
NEW



Brickell

TOTAL NEW CONSTRUCTION CONDO UNITS AVAILABLE FOR SALE SINCE JAN. 2012



5,608 UNITS TOTAL • 3,815 UNITS SOLD • 1,793 UNSOLD AVG. ABSORPTION: 1,900 UNITS ANNUALLY OVER THE LAST 10 YEARS

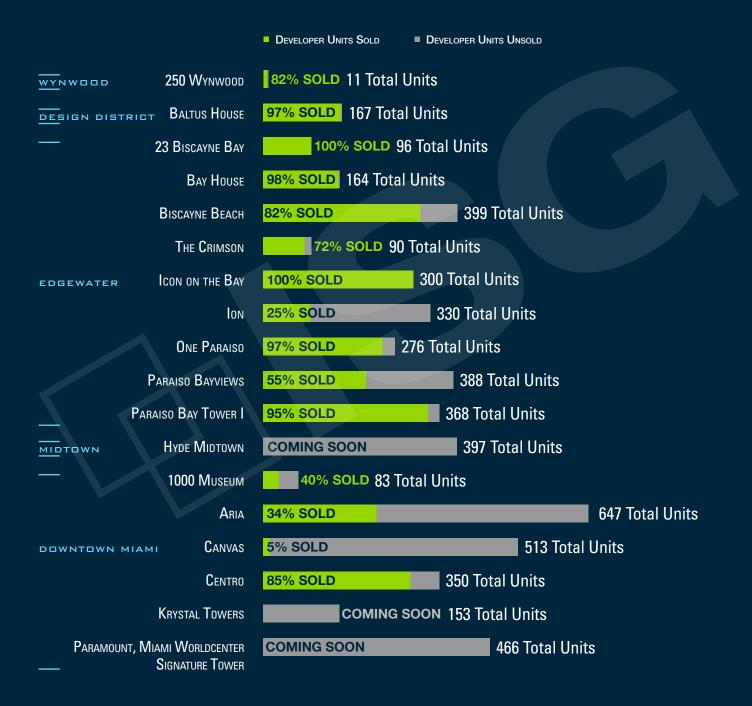


Biscayne Corridor



Consists of Wynwood, Design District, Edgewater, Midtown & Downtown Miami

TOTAL NEW CONSTRUCTION CONDO UNITS AVAILABLE FOR SALE SINCE JAN. 2012



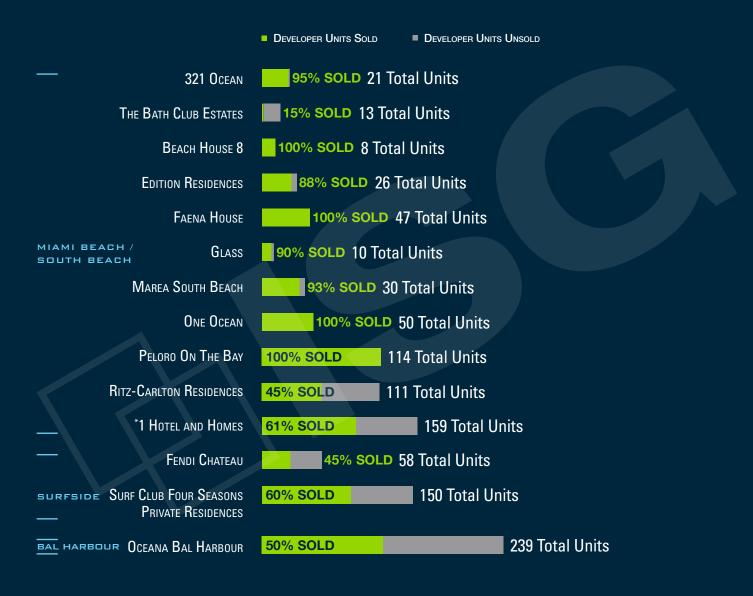
5,198 UNITS TOTAL • 2,590 UNITS SOLD • 2,608 UNSOLD AVG. ABSORPTION: 1,300 UNITS ANNUALLY OVER THE LAST 10 YEARS



The Beaches

Consists of South Beach, Miami Beach, Surfside, Bal Harbour, Sunny Isles, Hallandale and Hollywood Beach

TOTAL NEW CONSTRUCTION CONDO UNITS AVAILABLE FOR SALE SINCE JAN. 2012

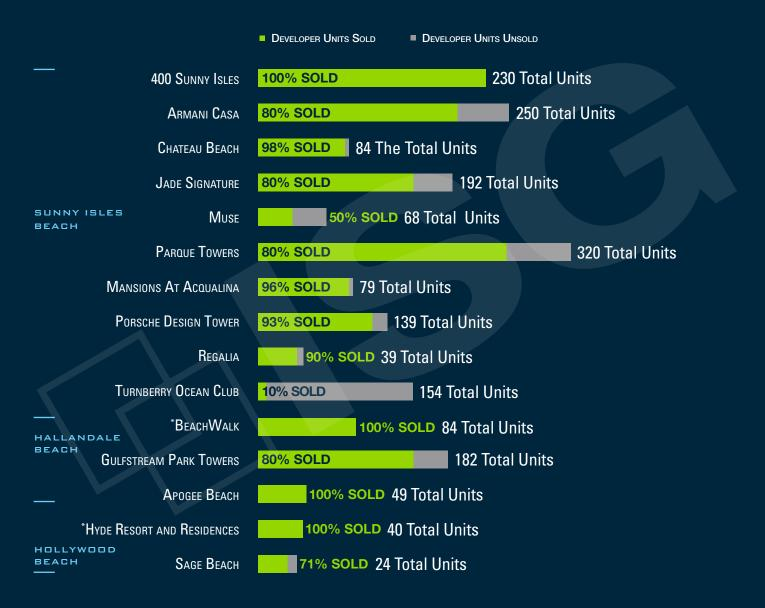


New Construction Standing Inventory

2,970 UNITS TOTAL • 2,228 UNITS SOLD • 742 UNSOLD AVG. ABSORPTION: 1,300 UNITS ANNUALLY OVER THE LAST 10 YEARS





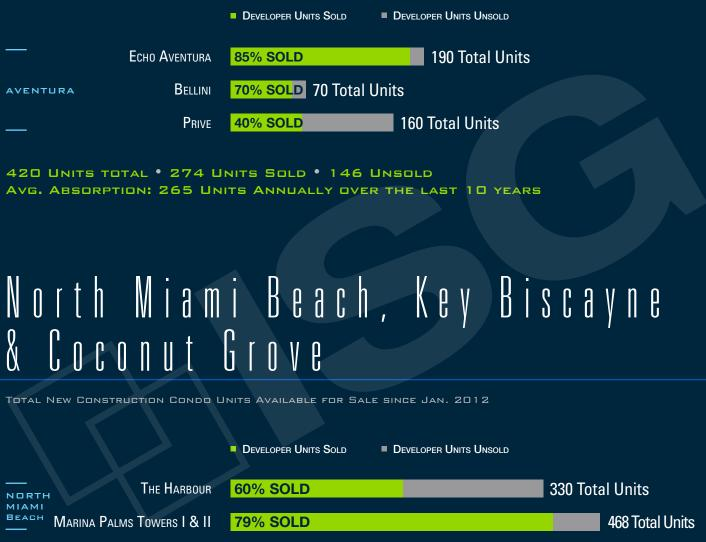


CONDO RESIDENCES ONLY



Aventura

TOTAL NEW CONSTRUCTION CONDO UNITS AVAILABLE FOR SALE SINCE JAN. 2012





1,314 UNITS TOTAL • 941 UNITS SOLD • 373 UNSOLD AVG. ABSORPTION: 200 UNITS ANNUALLY OVER THE LAST 10 YEARS



Fort Lauderdale



TOTAL NEW CONSTRUCTION CONDO UNITS AVAILABLE FOR SALE SINCE JAN. 2012



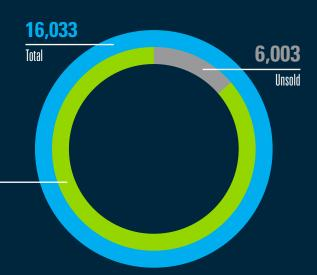
523 UNITS TOTAL • 152 UNITS SOLD • 371 UNSOLD AVG. ABSORPTION: 470 UNITS ANNUALLY OVER THE LAST 10 YEARS

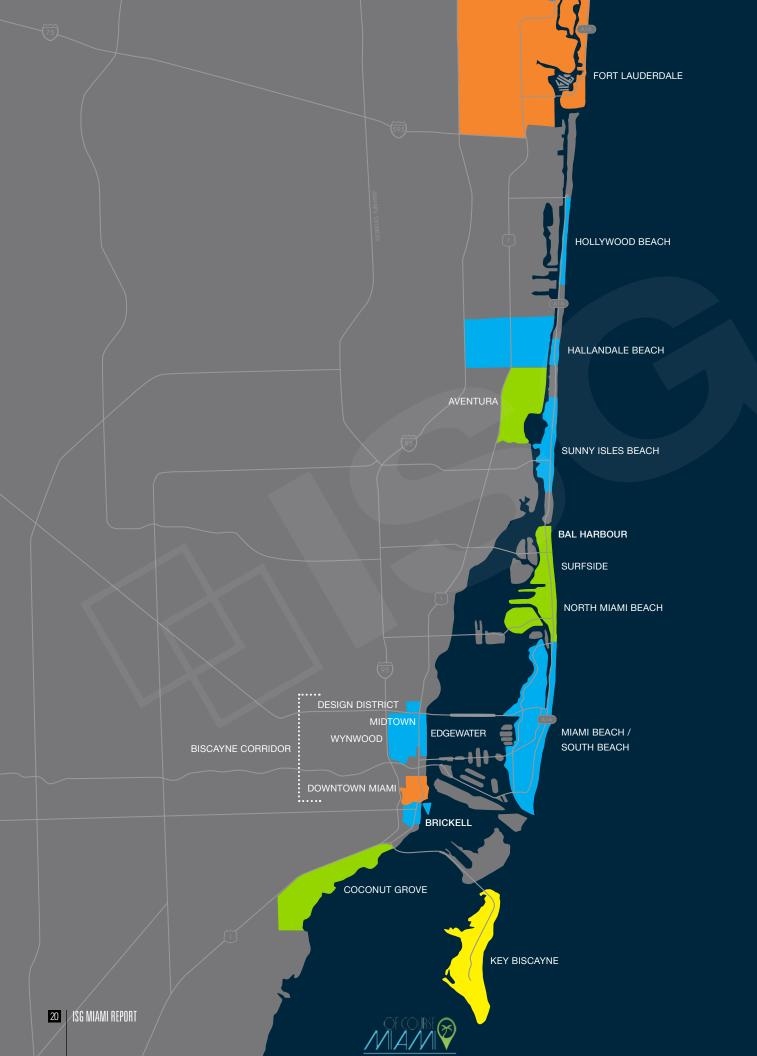
New Construction Summary

TOTAL NEW CONSTRUCTION CONDO UNITS TO BE BUILT, SOLD AND CURRENTLY AVAILABLE FOR SALE IN BRICKELL, BISCAYNE CORRIDOR (DOWNTOWN MIAMI, EDGEWATER, WYNWOOD, MIDTOWN & DESIGN DISTRICT), THE BEACHES (SOUTH BEACH, MIAMI BEACH, SURFSIDE, BAL HARBOUR, SUNNY ISLES, HALLANDALE, HOLLYWOOD) AVENTURA, NORTH MIAMI BEACH, COCONUT GROVE & KEY BISCAYNE SINCE JAN. 2012.

- PROJECT UNITS TOTAL
- DEVELOPER UNITS SOLD
- Developer Units Unsold

10,000 62% SOL AS OF OCT 2014





FORT LAUDERDALE 29% SOLD

HOLLYWOOD BEACH 94% SOLD

AVENTURA 65% SOLD

HALLANDALE BEACH 84% SOLD

SUNNY ISLES BEACH 80% SOLD

BAL HARBOUR 50% SOLD

SURFSIDE 56% SOLD

NORTH MIAMI BEACH 70% SOLD

MIAMI BEACH / SOUTH BEACH 82% SOLD

BISCAYNE CORRIDOR 75% SOLD

DOWNTOWN MIAMI 40% SOLD

BRICKELL 80% SOLD

COCONUT GROVE 67% SOLD

KEY BISCAYNE 100% SOLD

BASED OFF OF CURRENT BUILDINGS ON THE MARKET FOR SALE

New Construction % SOLD Summary by Sub Markets

- 100% SOLD
- 75% 99% SOLD
- 50% 74% SOLD
- UNDER 50% SOLD

